# Chapter 6: Participation in Vocational Education and Training

This chapter reports on participation of young people aged 15-19 in Vocational Education and Training (VET).

#### **Key Facts:**

- In Australia in 2022:
  - Participation in Vocational Education and Training (VET) has returned to pre-COVID levels, with 26.3% of 15-19-year-olds completing at least one unit of competency at AQF Certificate II or above in 2022.
  - Almost half (49.8%) of qualifications gained by 15–19-year-olds were at AQF level II and 33.0% were at AQF level III.
- The long-term trend in the proportion of 15–19-year-olds participating in VET was downward, from 29.6% in 2015 to 26.3% in 2022.

Vocational Education and Training (VET) is a part of the Australian tertiary education system. VET is a type of education that prepares students for the current and future workforce by focusing on the skills and technical knowledge required for a particular job function. VET offers standalone qualifications as well as learning while in paid employment.

The Australian VET sector provides nationally recognised training and qualifications for employment for those entering or already engaged in the workforce. Competency standards (units of competency or accredited modules) for VET qualifications in different industries and occupations are included in national industry-developed training packages or accredited courses, which also define qualifications in each industry.<sup>1</sup>

The National Skills Agreement endorsed by the National Cabinet on 31 August 2022 articulates a vision for a VET sector that 'provides high-quality, responsive and accessible education and training to boost productivity and support students to obtain the skills they need to participate and prosper in the modern economy'.

While all governments have a shared role in national policy leadership for VET, the state and territory governments and schools have responsibility for determining arrangements for delivery within their jurisdictions. These arrangements are summarised in the National Centre for Vocational Education Research (NCVER) VOCEDplus website.

<sup>&</sup>lt;sup>1</sup> Nationally recognised VET qualifications are detailed on a national register <u>training.gov.au</u>. The requirements for each level of VET qualification are set out in the <u>Australian Qualifications Framework (AQF)</u>, which also provides guidelines for SSCE (Year 12) qualifications and qualifications in the higher education sector.

#### Participation of young people in VET

The Alice Springs (Mparntwe) Declaration commits Australian governments to "supporting senior years of schooling" and "embedding pathways for learning throughout life and supporting effective transitions".

KPM 1(f), participation of 15-19-year-olds in VET, is an indicator of the success of schools in supporting students throughout schooling and in their transitions to post-school education and work.

In addition to KPM 1(f), education ministers have approved 2 program measures for young people's participation and attainment in VET, disaggregated by industry area and by qualification level.

#### **Key performance measure 1(f)**

#### Participation of young people, including secondary students, in VET

Proportion of the population aged 15–19 years who in the calendar year successfully completed at least one unit of competency as part of a VET qualification at AQF Certificate II or above

The KPM for participation in VET includes all 15–19-year-old VET students, regardless of if they are enrolled in school, as a proportion of the 15–19-year-old population. The specification for participation is the completion of at least one unit of competency (or accredited course module) in a VET qualification at AQF Certificate II or above.<sup>2</sup>

The specification of the successful completion of a unit of competency in the KPM is a marker for genuine participation in a VET course. This is opposed to an initial enrolment, which may not be followed through. It is not intended that this KPM be seen as a measure of attainment.

Figure 6.1 shows national data for this KPM for the period 2012–2022.<sup>3</sup>

There is a break in the time series between 2013 and 2014, when reporting requirements for VET providers were extended to include privately funded accredited VET training. This change contributes to the higher numbers and proportions of 15–19-year-olds reported as participating in VET in 2014 than in previous years.

There is a further break in the series between 2014 and 2015, following the introduction of a national USI (unique student number) for VET students. The USI allows all training activity undertaken by a student to be electronically linked, irrespective of where the training took place. This enabled the removal of many duplicate student entries from 2015, resulting in reductions in the KPM and a break from data reported for 2014.<sup>4</sup>

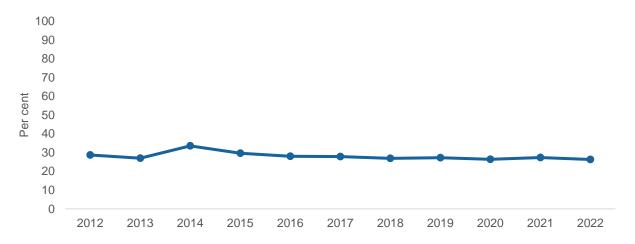
<sup>&</sup>lt;sup>2</sup> AQF Certificate II is regarded as entry-level training for employment.

<sup>&</sup>lt;sup>3</sup> Data for this KPM is revised annually as the latest year is always a preliminary estimate. Data by state and territory, disaggregated by Aboriginal and Torres Strait Islander status, sex, geolocation and language background is provided in the National Report on Schooling data portal.

<sup>&</sup>lt;sup>4</sup> However, as data for many VET in Schools students was provided without a USI, some duplication may occur in the count of these students.

Figure 6.1

## Proportion of 15–19-year-olds successfully completing at least one unit of competency at AQF II or above (%), Australia, 2012–2022



#### Notes:

'Unit of competency' includes training package units of competency and nationally accredited VET modules. A successfully completed unit of competency or module includes competencies with an outcome of competency achieved or pass or recognition of prior learning granted.

From January 2014, all RTOs, including private providers, were required to collect and report full AVETMISS data on all nationally accredited training. This represents a break in the series.

From January 2015, VET students have been allocated a Unique Student Identifier (USI). From 2015 onwards, NCVER has applied a de-duplication process, using the USI, to better estimate the counts of students participating in VET activity. This change constitutes another break in the time series between 2014 and 2015. Data from 2015 is consistent year-on-year. For further information, please refer to *Counting Students in Total VET students and courses*.

Sources: NCVER, National VET in Schools Collection 2012–22; NCVER, National VET Provider Collection 2012–2022; ABS, National, state and territory population December 2022 (release date 15/06/2023).

Table 6.1 provides further detail, with the number and proportion of 15–19-year-olds who successfully completed at least one unit of competency as a part of a VET qualification at AQF Certificate II or above. There is a long-term downward trend of 0.5 percentage points per annum from 2015 to 2022.

Table 6.1

Number and proportion of 15–19-year-olds who successfully completed at least one unit of competency as a part of a VET qualification at AQF Certificate II or above, Australia, 2012–2022

Australia	2012	2013	2014	2015	2016	2017	2018	2019	2020	2021	2022
Number of 15–19-year- olds successfully completing at least one unit of competency at AQF II or above ('000)	418.5	395.5	494.8	435.6	413.4	412.6	401.1	407.5	392.1	404.5	403.4
15–19-year-old population ('000)	1459.7	1466.7	1474.7	1469.9	1475.2	1481.6	1488.4	1495.1	1486.8	1479.6	1532.9
Proportion of 15–19- year-olds successfully completing at least one unit of competency at AQF II or above (%)	28.7	27.0	33.6	29.6	28.0	27.8	27.0	27.3	26.4	27.3	26.3

Note: See notes for Figure 6.1.

Sources: NCVER, National VET in Schools Collection 2012–22; NCVER, National VET Provider Collection 2012–2022; ABS, National, state and territory population December 2022 (release date 15/06/2023).

#### **VET program measure 1**

Occupation and industry profile of VET engagement for 15–19-year-olds who in the calendar year successfully completed at least one unit of competency/module as a part of a VET qualification at AQF Certificate II or above

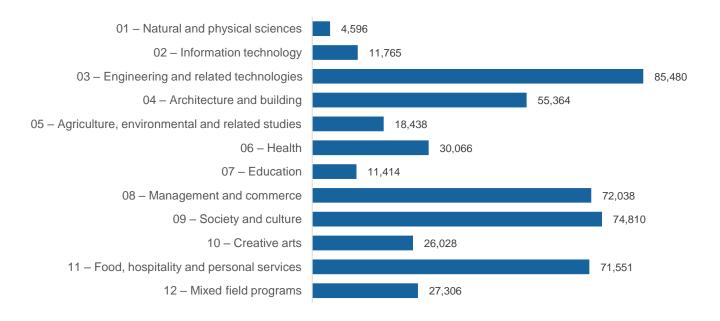
Alongside KPM1(f), VET program measures are used to monitor and report on the performance of the VET sector in Australia. VET program measure 1 measures the number of 15-19-year-olds who have completed a unit of competency at AQF Certificate II or higher by field of education.

Figure 6.2 reports VET program measure 1 for 2022 using the Australian standard classifications for field of education as a proxy for occupation and industry profile. From 2020, students undertaking multiple courses in different fields of education are counted once within each relevant field.<sup>5</sup>

Engineering and related technologies had the highest number of 15–19-year-olds who had completed at least one unit of competency (85,480), followed by Society and culture (74,810), Management and commerce (72,038) and Food, hospitality and personal services (71,551). This is consistent with the number of completions, by field of education, in 2021.

Figure 6.2

Number of 15–19-year-olds successfully completing at least one unit of competency as part of a VET qualification at AQF Certificate II or above, by field of education, Australia, 2022



#### Notes:

The number of students by field is greater than the unique count of students (403,380), as students undertaking multiple courses are counted once for each field of education they have successfully completed at least one unit of competency in at AQF II or above.

Field of education is according to ABS 1272.0 – Australian Standard Classification of Education (ASCED), 2001.

Sources: NCVER, National VET in Schools Collection 2022; NCVER, National VET Provider Collection 2022.

<sup>&</sup>lt;sup>5</sup> Other disaggregations, by skills service organisation and by occupational category, are provided in the National Report on Schooling data portal along with disaggregations by state/territory and equity group.

#### VET program measure 2

Level of AQF certification for 15–19-year-olds who in the calendar year successfully completed a VET qualification

Table 6.2 reports on VET program measure 2 – the number of VET qualifications completed by 15–19-year-olds in 2022, by the AQF level of qualifications. In 2022, 49.8% of qualifications gained by 15–19-year-olds were at AQF level II and 33.0% were at AQF level III.

Table 6.2

VET qualifications completed by 15–19-year-olds, by qualification level of major course, Australia, 2022

Qualification level	Number	%
Certificate I	13,343	6.8
Certificate II	97,483	49.8
Certificate III	64,509	33.0
Certificate IV	10,933	5.6
Diploma or higher	9,419	4.8
Total	195,687	100.0

Note: Major course relates to the highest qualification attempted by a student in the reporting year.

Sources: NCVER, National VET in Schools Collection 2022; NCVER, National VET Provider Collection 2022.

Numbers of qualifications and students should not be compared, as student numbers include students who are beginning or continuing a multi-year course as well as those in the final year of a course. Also, due to time constraints, VET courses delivered to secondary students do not always lead to the achievement of a full AQF VET qualification. Where they do not, students assessed as competent in one or more units of competency receive a statement of attainment towards a certificate or other qualification and are eligible to complete the full qualification post-school.<sup>6</sup>

#### **VET delivered to secondary students**

Secondary school students in all states and territories can undertake nationally recognised VET as part of their school program, usually in the senior years of schooling, as part of the SSCE (year 12) qualifications. VET delivered to secondary students is regulated by the VET sector and is identical to VET offered in any other context.<sup>7</sup>

Secondary students enrolled in VET include school-based apprentices and trainees. These are students who, as well as undertaking an accredited VET qualification as a part of their school studies, have entered a formal contract of part-time paid employment and training with an employer. Typically, these students undertake part of their traineeship or apprenticeship while at school and complete it once they have left school.

<sup>&</sup>lt;sup>6</sup> State and territory data for VET qualifications completed by 15–19-year-olds as well as a breakdown in participation by 15-19-year-olds by student attributes is provided in the National Report on Schooling data portal.

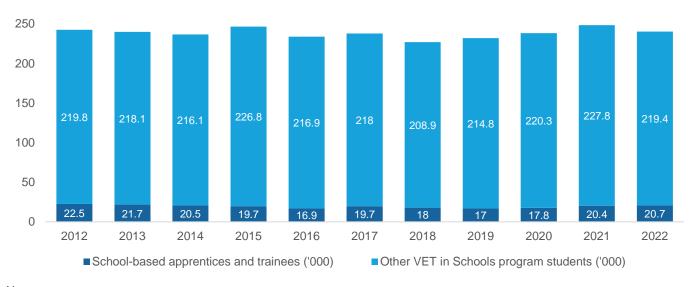
<sup>&</sup>lt;sup>7</sup> The term 'VET delivered to secondary students' has generally replaced the term 'VET in Schools (VETiS)' historically used for these programs. However, in 2022, the term 'VET in Schools' continued to be used in the VET sector to identify VET delivered to secondary students and for data collection and reporting purposes.

Senior secondary students can take VET courses in addition to their school studies, or leave school to take up full-time VET study, or a combination of part-time VET and work, as alternative pathways to meet requirements for young people to participate in education, training or employment.<sup>8</sup>

KPM 1(f) and the VET program measures include all 15–19-year-old students undertaking VET. The data in this section refers to VET delivered to 15–19-year-old secondary school students. For the purposes of the national VET in Schools data collection<sup>9</sup>, these are students who are undertaking accredited VET as a part of a SSCE.<sup>10</sup> This data is not restricted to Certificate II or above, or to students who have successfully completed at least one unit of competency.<sup>11</sup>

Figure 6.3 shows the number of 15–19-year-old students undertaking VET delivered to secondary students each year in the period 2012–2022 with school-based apprentices and trainees disaggregated.

Number of 15–19-year-old students undertaking VET delivered to secondary students (VET in Schools)
Australia, 2012–2022



#### Notes:

Figure 6.3

'School-based apprentices and trainees' includes students who undertook at least one unit of competency or accredited module in a school-based apprenticeship or traineeship.

Sources: NCVER, National VET in Schools Collection, 2022; NCVER VET in Schools 2022; NCVER, DataBuilder.

In 2022 there were 240,120 students aged 15–19 years enrolled in VET in Schools/VET delivered to secondary students. Of these, 20,686 were school-based apprentices and trainees, and 227,773 were in other VET in schools programs. Based on this data, it is estimated that nearly half of senior secondary students (47.1%) undertook one or more VET courses in 2022 as part of their SSCE.<sup>12</sup>

<sup>&</sup>lt;sup>8</sup> Secondary student enrolments in VET, school-based apprenticeships and traineeships, and VET qualifications issued to secondary students are reported at the school level on the My School website for schools with senior secondary enrolments.

<sup>&</sup>lt;sup>9</sup> The national VET in Schools data collection is compiled by NCVER from data provided by states and territories.

<sup>&</sup>lt;sup>10</sup> In some jurisdictions, students who have left school (that is, they are not secondary students) but are receiving credit for a VET course towards a senior secondary certificate may be included in these counts. To the extent that these students are included, this inflates the data as a measure of the number of secondary school students undertaking VET.

<sup>&</sup>lt;sup>11</sup> Enrolments and qualifications achieved in VET by secondary students are reported at the school level, by field of education and qualification level, on the My School website.

<sup>&</sup>lt;sup>12</sup> This estimate is calculated as the number of VET in Schools students as a proportion of the number of senior secondary students (full-time plus part-time) as reported in Chapter 2 (Table 2.6) of this report. It is an estimate only, as there are some disparities between the counting of VET in Schools students and of Year 11 and 12 students in the NSSC.

### National Report on Schooling in Australia 2022

Most of these students (50.3%) were enrolled in Certificate II qualifications and a further 41.4% were enrolled in Certificate III qualifications. Of VET in Schools students aged 15–19 years, 20,690 (8.6%) were undertaking a school-based apprenticeship or traineeship.

The most popular courses undertaken by secondary students were the training package Tourism, Travel and Hospitality, followed by the Business Services, and Sport, Fitness and Recreation training packages.

Between 2021 and 2022, the number of secondary students aged 15–19 years undertaking VET decreased by 3.3%. There was a resurgence in the number of students undertaking school-based apprenticeships and traineeships to 2014 levels with a rise of 14.8% between 2020 and 2021. These rises were largely due to increases in student and school-based apprentice numbers in Qld.<sup>13</sup>

Further detailed information, including data disaggregated by state and territory, data definitions and data quality issues is available in NCVER VET in Schools 2022 and NCVER DataBuilder.

<sup>&</sup>lt;sup>13</sup> The increase in VET in Schools students over the past several years in Qld corresponds to the state's VET investment budget which invested heavily in skills, including Certificate I and II training for VET in Schools students. Much of the increase has been driven by an increase in Foundation Skills training (NCVER, *VET in Schools*, 2022).